Investigational exploration on recital and secretion distinctiveness of a diesel engine fuelled with mahua bio diesel using combine of Biodiesel

M.Venkata Raghavendra Rao Principal PSC Bose Automobile Private ITI Munagachrla Nandigama,Andhra Pradesh,India

Abstract:

Bio-diesel is wide accepted as comparable fuel to diesel in compression ignition engines. The bio-diesel fuels derived from fats or oils compounds display higher cloud points and pour points thus limiting their application. The cold flow properties of different bio-diesel were evaluated with various additives towards the objectives of improving the viscosity, pour point and cloud point. In this investigation of this research is to determine the relationship between engine performance and emissions using diesel, volumetric blends of Mahua bio-diesel and diesel and pure Mahua bio- diesel as a fuel in a single cylinder, four stroke, water cooled, direct injection CI engine at various load conditions. It is conjointly noticed that brake thermal potency will increase with the proportion of additive all told the take a look at fuels. The brake specific fuel consumption decreases with increase in additive proportion. Exhaust gas temperature will increase nearly linearly with load for all take a look at fuels and reduces with increase in additive proportion. It is conjointly seen from the results that each CO and HC emissions tend to decrease with increase in additive proportion in biodiesel. Fuel additive improves engine performance and lowers pollutant emission of Mahua bio-diesel blends.

Keywords: Diesel, Mahua biodiesel, Additive, compressed ignition engine Performance and emission.

Introduction

The large increase in number of automobiles in recent years has resulted in great demand for convectional products. With crude oil reserves estimated to last for few decades, there has been an search for alternate fuels. The depletion of crude oil would cause a major part on the transportation sector.[1] Everyday life Many aspects

of rely on fuels, in particular the transport of goods and people. Main energy resources come from convectional fuels such as petrol oil, coal and natural gas. Convectional fuel contributes 80% of the world's energy needs. Most industries use diesel machines for the assembly method.

The use of biodiesel as a fuel has been wide investigated. Its commercial use as a diesel substitute began in Europe in the late 1980s.[3]. Recently, significant problems associated with convectional fuel like short supply, non renewability, drastically increasing price, contamination of environment, adverse effect on bio systems compels researcher to search for an alternative fuel, that guarantees a harmonious correlation with property development, energy conservation management, efficiency. researcher found and analyse many energy sources like LPG, CNG, LNG, hydrogen,ethanol, methanol, biodiesel and many more. Among these alternative fuels, India is having scope for development of bio fuel. . The source of Biodiesel usually depends on the crops amenable to the regional climate. In the Europe, rapeseed (canola) oil and palm oil soybean oil is the most commonly Biodiesel feedstock, whereas soybean oil is the source for Biodiesel, in United States, and in tropical countries respectively.[2] Biodiesel can be used in any mixture with ordinary diesel as it has lower exhaust emissions because it has very similar characteristics. Biodiesel has better properties than that of ordinary diesel such as renewable, non-toxic, biodegradable, and essentially free of sulphur and aromatics.[2] The situation is very grave in developing countries like India spending 30% of her total foreign exchange on oil imports which import 70% of the required fuel.[4] it has been experimentally investigated that the human health hazards are associated with exposure to diesel exhaust emissions.[5] Therefore, limited fossil fuels and intensified environment pollution, it has become a global issue to develop such clean fuel, which is technically feasible, domestically available and environmentally acceptable. Generally, recommended biodiesel for use as a substitute for ordinary diesel is produced from vegetable oil or animal fats by transesterification process.[5] these, vegetable oils like cotton seed oil, palm oil, Neem oil, Mahua oil, pongamia oil are considered as alternative fuels

I. Biodiesel

Biodiesel is name of a cleaner burning renewable fuel for diesel engines. It is produced from domestic, agricultural co- products such as soybean oil or other fats and vegetable oils. Bio-

diesel is fatty acid methyl or ethyl ester made from used vegetable oils or virgin (edible & non- edible) and fats of animal. plant species such as Jatropha Curcas, Karanj, Neem, Mahua etc. Currently biodiesel significantly more expensive to produce than regular petroleum based diesel or ultra low sulfur diesel so the biodiesel fuel is not cost effective. However, biodiesel production could reach as high as 1.9 billion gallons, or approximately 8% of the diesel market, with government incentives.^[9] Biodiesel can be produced by chemically combining fat with an alcohol such as methanol or ethanol or any natural oil. In the commercial production of biodiesel methanol has been the most commonly used alcohol.^[11] In fact the biodiesel energy density is quite close to regular diesel. Biodiesel can be production by soybean and methanol via transesterification process in the presence of acid catalysts.^[11] USA and several European countries are already working towards substituting conventional fuel by such alternatives. In 1991, the European Community proposed a 90 per cent tax 7decrease for using biofuels, including biodiesel and is targeting to reduce utilization of petroleum fuel at least by around 5 per cent, by substituting with biofuel by the year 2010 Today, India is one of the main petroleum consuming and importing countries. India imports about 70 per cent of its petroleum demands. The economic aspect is also very important while inventing a new fuel,. In Brazil, there is abundance of ethanol, but petro diesel is very expensive, so direct blending of ethanol into gasoline fuel is done. Government of Brazil has also legalized the direct blending up to 25% in gasoline in automobiles vehicle. In India, diesel costs about Rs. 60 per liter. But in India, petro diesel is an extremely subsidized fuel due to its vast use in agriculture. The raw material used in Europe like that Sunflower, rapeseed etc whereas soya bean is used in USA. USA uses blend of 20% bio-diesel with 80% petroleum diesel and pure bio-diesel, In France uses 5% bio-diesel with 95% petroleum diesel B5 as mandatory in all diesel fuel.^[12] In 2008, world production of 1G biofuels is 45.9 Mtoe versus 51.8 Mtoe in 2009, that is an increase of 13% in one year. Biofuel production is dominated by three countries: the 42% of world production (US,22.0 Mtoe), 29% (Brazil,13.9 Mtoe) and the 18% (10.0 Mtoe, EU). Other countries (5.9 Mtoe, 11%) are more recent players and some of them show very strong annual growth: (1.3 Mtoe) China, (1.1 Mtoe) Argentina, (0.83 Mtoe) Canada, (0.69 Mtoe) Thailand, (0.42 Mtoe) Colombia and (0.35 Mtoe) India. The rest of the other world corresponds to approximately 1.2 Mtoe^[6]

Table 1 Biodiesel Specifications^[28]

Natural gas depending on the origin gas fields and consists of 90% methane (CH₄), a other gases mixture such as ethane (C₂H₆), propane (C₃H₈), carbon dioxide (CO) and hydrogen (H).^[8] it consists of mainly methane with small percentages of ethane, propane, butane and CO2 and nitrogen. Natural gas is nearly odorless and colorless. Biodiesel would be produced by chemically combining any natural oil.^[19] Biodiesel can substitute fossil fuel as a "clean energy source". The low sulphur content in biodiesel. So the emission of SO₂ in the combustion process of biodiesel is much lower than normal diesel oil.^[19]

Fuel Property	Biodiesel	Units		
Fuel Standard	ASTM D6751			
Lower Heating Value	118.70	Btu/gal		
Kinematic Viscosity @ 40o C	1.9- 6	mm2/s		
Specific Gravity @ 60o C	0.88	kg/l		
Density	7.328	lb/gal		
Water Density and Sediment	0.05 max	% volume		
Carbon	77	wt. %		
Hydrogen	12	wt. %		
Oxygen	11			
Sulfur	00 to 0.0024	wt. %		
Boiling Point	315 to 350	o C		
Flash Point	130 to 170	o C		
Cloud Point	-3 to 12	o C		
Pour Point	-15 to 10	o C		
Cetane Number	47 to 65			
Lubricity SLBOCLE	>7000	grams		
Lubricity HFRR	<300	microns		

The Biodiesel Policy^[18]

The policy and government incentives will directly affect the development

of biodiesel industry.

1) Subsidizing the cultivation of non-food crops or the usage of waste oil as feedstock

- 2) Mandatory biodiesel blend use in gas station.
- 3) Exemption from the oil tax
- 4) Implementation of carbon tax
- 5) Crop plantation in abandoned and fallowed agricultural lands

Non-edible oil Composition and its Potential in India

In India, there are several non-edible oils from different species such as Jatrofa (Jatrofa curcas), Neem (Azadirachtaindica), Mahua (Madhuca indica), Pungam (Pongamia pinnata), and Simarouba (Simarouba indica), which could be used for bio- diesel.[19]

Table 2 Potential of Tree born Non-edible oils in India

Sr.	Oil		Oil	Potential	Potential
No.	sources	Botanical name	Conte	(MT/Year)	(MT/Year)
			nt	Seed	Oil
			(%)		
1	Neem	Azadirechta indica	30	0.50	0.100
2	Jatropha	Jathropha Curcas	30-40	0.05	0.015
3	Kusum	Scheleichera oleosa	28-30	0.08	0.025
4	Karanja	Pongamic pinnata	27-39	0.02	0.055
5	Sal	Shorea robusta	12-13	131.50	0.180
6	Mahua	Madhuca indica	35-42	0.50	0.180
7	Mango	Mangifera indica	7.5	0.50	0.045
8	Tumba	Citrulluscollocynths	-	-	0.017
9	Kokum	Garcinia indica	25-34	-	0.0005
10	Jojoba	Simmondsia chineaca	45-50	-	-
11	Chullu	Prunus armeniaca	45-50	120	0.0001
12	Nahar	Mesua ferrea L.	60-70	2	0.01
13	Pilu	Salvadora oleoides	38-42		0.017
14	Rice bran	bran Oryza sativa	15-23	-	0.474
15	Phulwae	Cheura	60-62	121	0.003

III. Transesterification

The present study is based on biodiesel production which consists of reaction where an ester reacts with alcohol to form another ester and another alcohol. Ester here is the vegetable oil which consist triglyceride. There ar four ways that to use neat vegetable oils in diesel motor. Out of the four methods, transesterification is the most popular and best way to use neat vegetable oils. [13] Transesterification is a chemical reaction that occurs between triglyceride and alcohol in presence of catalyst to obtain methyl ester and glycerol as by product. Transesterification mainly depends upon the amount of alcohol and catalyst, pressure, time,

FFA Free fatty acid and amount of water. [14] Pyrolysis is a process of conversion of one substance into another by mean of heat or by heat with the aid of the catalyst in the absence of air or oxygen. [15] the fatty acid triglycerides themselves are esters

of fatty acids and the chemical splitting up of the heavy molecules, giving rise to simpler esters, is known as Transesterification. The chemical reaction of the Tri-glyceride with Methyl alcohol is shown below Figure 1 ^H

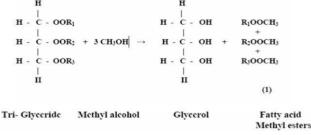


Figure 1 chemical reaction of the Tri-glyceride with Methyl alcohol

IV. Materials

Mahua (MadhucaIndica) oil

Raw Mahua oil is usually collected from the kernel of mahua tree. It is primarily a medium size tree found in numerous components of Republic of India. It is available in most of the rural areas in India. Mahua tree is a deciduous tree which grows to a height of 60- 70 feet and has a life span of 7- 20 years and fruits till 55 years. Mahua is maybe the second most generally identified tree in Republic of India when mango. Almost all parts of Mahua tree are saleable. [16]

V. Preparation of Test Fuel Blends

Various take a look at fuel blends were ready by mixing Mahua biodiesel with additive in varied volume proportions. In the present work B20, B40, B100 and the diesel fuel are used as the test fuels where B20represent 80% diesel and 20% biodiesel+additive. Similarly B40

represent 60% diesel with 40% biodiesel+additive. B100 represents pure biodiesel without additive.

VI. Experimentation the Test Engine



Table 3 Engine Specification Make Kirloskar General details single cylinder four stroke diesel engine Number of cylinders one Rated speed 1500 RPM BHP 5 KW SFC 3.7 Bore 110mm Orifice Dia 20 mm

Experimental procedure

Experiments ar disbursed at constant engine speed of 1500 rev. Load is varied by changing excitation of Rope brake dynamometer. Starting from no load observations ar taken for every fuel at six totally different hundreds. Observations ar taken at time once exhaust gas temperature remains steady. biodiesel was passed through various tests to determine its physical and chemical properties like kinematic viscosity, specific gravity, flash point, fire point, cloud point, pour point, ash content, calorific value etc... After the test is over, Mahua biodiesel was blended with additive in various proportions like B20, B40, B100, etc...where B20 indicates 20% biodiesel and 80%+ additive. Various performance and emission parameters ar measured at every load and take a look at fuel. Performance parameters such as brake power, brake thermal efficiency, brake specific fuel consumption and exhaust gas temperature and also to measure the emission parameters like carbon monoxide, unburnt hydrocarbon for both diesel and the prepared test fuels with the help of gas analyzer.

VII. Results and Discussions

Properties and Characteristics of Fuel and blends

Diesel fuel calorific value is 42205 kJ/kg and that of Mahua bio-diesel is 37056 kJ/kg. Calorific value for different fuel blends B20, B40, B20X3, B40X3 have been measured. B20 has calorific value of 41360 kJ/kg which is comparable to diesel.

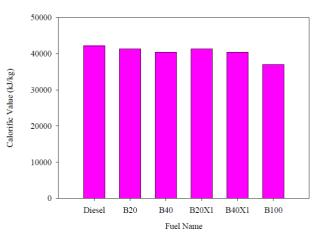


Figure 2 Calorific Values of Various Fuels

Table 2 Properties of Test Fuels

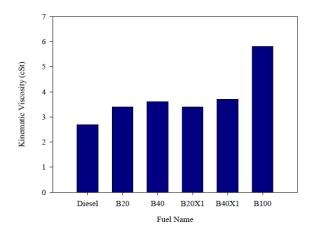
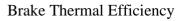
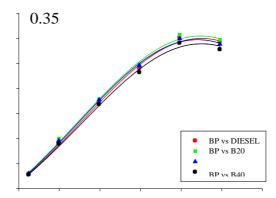


Figure 3 Kinematic Viscosity of Various Fuels Kinematic viscosity for pure Mahua biodiesel and B20 are 5.8 cSt and 3.4 cSt respectively, whereas for diesel kinematic viscosity measured is 2.7 cSt. This is shown in figure 3 Mahua bio- diesel has 1.9 times higher kinematic viscosity compared to diesel. Density of Mahua bio-diesel is 0.824 g/cc where as diesel has density of 0.818 g/cc. Due to higher density of Mahua bio-diesel, specific fuel consumption will be less than diesel

Properties	Diesel	Mahua bio-diesel	B20	B40
Calorific Value (kJ/kg)	42205	37056	41360	40429
Kinematic Viscosity (cSt)	2.7	5.8	3.4	3.6
Density (g/cc)	0.818	0.824	0.819	0.821
Flash point (°C)	70	130	-	-
Ash Content (%w/w)	0.002	0.012	0.0034	0.0054
 Cloud point (°C)	-10	-11	-9.1	-9.3
·				5007





Bio-diesel blends are lower compared to at full load. At no load, using B20 and B100 as fuels the EGT are 110 °C and 115°C respectively.

0.30

0.25

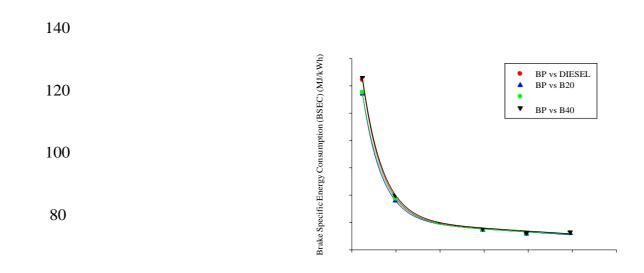
0.20

0.15

0.10



Rover PublicationsUnited International Journal of Engineering and Science (UIJES)An International Peer-Reviewed JournalVol-1, Issue-1, 2020www.uijes.comISSN: 2582-5887



0.05							60
0.00							40
0.0	0.5	1.0	1.5	2.0	2.5	3.0	
Brake Power (kW)					20		

Figure 4 Variations in Brake Thermal Efficiency with Brake Power and Bio-diesel Percentage in blend

Figure 4 clearly indicates, as brake power increases the brake thermal efficiency increases for all fuels like diesel, mahua bio-diesel and its blends. Maximum value of BTE with diesel fuel obtained is 30.15% at brake power of 1.97kW. For B20 fuel, maximum brake thermal efficiency obtained is 30.66% at brake power of 1.97 kW. Peak value of BTE for diesel, B20, B40 and B100 are 30.158%, 30.66%, 29.89%, and 29.3% respectively. The reduction in brake thermal efficiency for B100 is 2.84% compared to diesel.

Brake Specific Energy Consumption

BSFC decreases for all the test fuels with increase in load. Minimum BSEC for diesel, B20 and B40 fuels are 11.93 MJ/kWh, 11.73 MJ/kWh and 12.04 MJ/kWh respectively. B20 fuel has lowest BSEC followed by B40 and diesel

fuels. B20 and B40 fuels show approximately 1.67% and 0.91% reduction in BSEC compared to diesel fuel. Lowest BSEC for B100 fuel is approximately 4% higher compared to lowest BSEC for diesel fuel.

Exhaust Gas Temperature

EGT increases with increase in brake power for all fuels. Maximum EGT Measured is 188°C using B100 fuel at brake power of 2.47 kW. Lowest EGT measured is 159.77°C using B20 fuel at brake power of 2.47 kW. B20 fuel shows approximately 15.01% reduction in EGT as compared to B100 fuel. Maximum EGT measure for diesel and B40 fuels are 163.20°C and 171.45°C respectively at brake power of 2.47 kW. At part load, increase in EGT for Mahua

0 0.0 0.5 1.0 1.5 2.0 2.5 3.0

Brake Power (kW)

Figure 5 Variations in Brake Specific Energy Consumption with Brake Power and Bio-diesel Percentage in blend

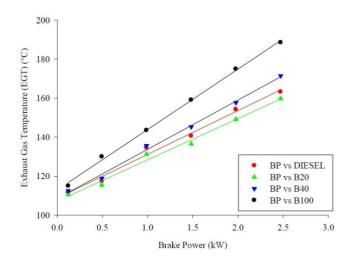


Figure 6 Variations in Exhaust Gas Temperature with Brake Power and Bio-diesel Percentage in blend

Carbon Monoxide

Emissions of CO at 0.12 kW part load for diesel, B20, B40 and B100 fuels are 0.0403%/Vol., 0.0272%/Vol., 0.0261 %/Vol. and 0.0225 %/Vol. respectively. Minimum emission of CO with diesel, B20, B40 and B100 fuels are 0.0174%/Vol., 0.0163%/Vol., 0.0169

%/Vol. And 0.0178 %/Vol. respectively at brake power of 0.99 KW. At maximum brake power of 2.47 kW, emission of CO with diesel, B20, B40 and B100

fuels are 0.0277 %/Vol., 0.0294%/Vol., 0.0299 %/Vole and 0.031%/Vol. respectively.

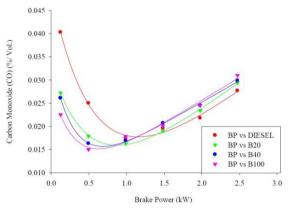


Figure 7 Variations in Carbon Monoxide Emission with Brake Power And Bio-diesel Percentage in blend Hydrocarbon

HC emissions are lowest at brake power of 2.47 KW for all fuels. HC emissions are highest at no load and decreases with increase in brake power or load. Highest HC emissions for diesel, B20, B40 and B100 fuel are 10 ppm, 8.50 ppm, 7 ppm and 6.5 ppm respectively at no load.While using B100 fuel emission of HC reduces approximately half the value of HC emissions using diesel fuel.

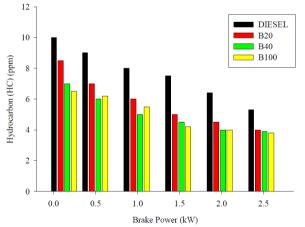


Figure 8 Variations in Hydrocarbon Emission with Brake Power And Bio-diesel Percentage in blend

Conclusion

An increase in biodiesel concentration is greatly increased the density and viscosity of the biodiesel blend fuel, B20. Brake thermal efficiency with fuels B20 are 30.66%.which are higher compared to 30.15 % of diesel. Minimum BSEC for diesel,

B20 and B40 fuels are 11.93 MJ/kWh, 11.73

MJ/kWh and 12.04 MJ/kWh respectively. B20 fuel has the lowest BSEC followed by B40 and diesel fuels. Maximum EGT determine for diesel, B20, B40 and B100 fuels are 163.20 °C, 159.77°C, 171.45 °C and 188.56°C respectively at full load. Except B20, other blends shows higher EGT compared to diesel fuel. Minimum emission of CO with diesel, B20, B40 and B100 fuels are 0.0174 %/Vol., 0.0163 %/Vol., 0.0169 %/Vol. and 0.0178 %/Vol. respectively at brake power of 10.16 KW. Among all compared fuels, CO emission for B20 is lowest followed by B40, diesel and B100. Highest HC emissions for diesel, B20, B40 and B100 fuel are 10 ppm, 8.5 ppm, 7 ppm and 6.5 ppm respectively at no load. While using B100 fuel emission of HC reduces approximately half the value of HC emissions using diesel fuel.

Reference:

- Renewable and Alternative Fuelled Diesel Engines: Future Fuels for Diesel Engines by Nagaraj Banapurmath | Feb 28, 2011
- Catalytic Control of CO, HC, NOx & PM from Diesel Fuelled Vehicles by Prasad Ram and Trivedi Suverna | Oct 16, 2014
- Reduction of NOx, smoke, BSFC, and maximum combustion pressure by low compression ratios in a diesel engine fuelled by emulsified fuel (SAE technical paper series)by Minoru Tsukahara | Jan 1, 1992
- Fundamentals of Medium/Heavy Duty Diesel Engines Student Workbook by CDX Automotive | Apr 11, 2016